United States Department of Agriculture

Forest Service



Southern Research Station

Resource Bulletin SRS–151


Alabama's Timber Industry— An Assessment of Timber Product Output and Use, 2007

James R. Schiller and Brian Hendricks



The Authors:

James R. Schiller, Forester, U.S. Forest Service, Southern Research Station, Knoxville, TN 37919; and Brian Hendricks, FIA Coordinator, Alabama Forestry Commission, Montgomery, AL 36104.



June 2009

Southern Research Station 200 W.T. Weaver Blvd. Asheville, NC 28804

Foreword

This report contains the findings of a 2007 canvass of all primary wood-using plants in Alabama, and presents changes in product output and residue use since 2005. It complements the Forest Inventory and Analysis (FIA) periodic inventory of volume and removals from the State's timberland. The canvass was conducted to determine the amount and source of wood receipts and annual timber product drain, by county, in 2007 and to determine interstate and cross-regional movement of industrial roundwood. Only primary wood-using mills were canvassed. Primary mills are those that process roundwood in log or bolt form or as chipped roundwood. Examples of industrial roundwood products are saw logs, pulpwood, veneer logs, poles, and logs used for composite board products. Mills producing products from residues generated at primary and secondary processors were not canvassed. Trees chipped in the woods were included in the estimate of timber drain only if they were delivered to a primary domestic manufacturer.

A 100-percent canvass of all wood processors in Alabama was conducted in 2008 to obtain information for 2007. In addition, roundwood from out-of-State mills known to be using logs or bolts harvested from Alabama timberland was incorporated into Alabama production estimates. Each mill was canvassed by mail or through personal contact at plant locations. Telephone contacts followed mailed questionnaire responses when additional information or clarification of a response, was necessary. In the event of a nonresponse, data collected in previous surveys were updated using current data collected for mills of similar size, product type, and location. Surveys for all timber products other than pulpwood began in 1961, and are currently conducted every 2 years.

Pulpwood production data were taken from an annual canvass of all southern pulpmills. Medium density fiberboard, insulating board, and hardboard plants were included in this survey.

Acknowledgments

The authors thank Gene Quick and Allen Varner for review and comments; Carolyn Steppleton and Michael Howell for their tireless efforts in processing and accuracy of the data; Helen Beresford for timber product output database maintenance and support; Anne Jenkins, Janet Griffin, Sharon Johnson, and Charlene Walker for tables, graphs, and statistical checking; and the Southern Research Station (SRS) Technical Publications Team for editorial review, styling, and publication of this report.

The SRS gratefully acknowledges the cooperation and assistance provided by the Alabama Forestry Commission in collecting mill data. Appreciation is also extended to forest industry and mill managers for providing timber products information.



Timber Product Output Database Retrieval System

The Forest Inventory and Analysis (FIA) Research Work Unit of the USDA Forest Service developed the Timber Product Output (TPO) Database Retrieval System to help customers answer questions about timber harvesting and use in the Southern Region. This system acts as an interface to a standard set of consistently coded TPO data for each State and county in the region and Nation. This regional and national set of TPO data consists of 11 variables that describe for each county the roundwood products harvested, logging residues left in the woods, other timber removals (i.e. land clearing and reserved timber removals), and wood and bark residues generated by the county's primary wood-using mills. The system is available through the FIA Web site: http://srsfia2.fs.fed.us/.

The database is well documented and easy to use. The retrieval system allows the user to select the TPO variables of interest and generate a standard set of timber products, removals, and mill residue tables for the specified resource area, State, or region. The system has been logically divided into two sections to assist the user in making specific data requests. In section 1, the user is asked to define the resource area, and section 2 generates tables for the specified area. In each section, the user is asked to supply specific options that will serve to customize the database retrieval.

There are four options available for defining the geographic area of interest. Each option provides an increasing level of detail. The region, subregion, State, or county defines an area. The user selects the option that best suits the level of detail required. Users who select county as an option should be aware that some counties have been combined due to data sensitivity. These combined counties are identified with asterisks in the output tables.

The TPO contacts are listed for each region to provide additional explanation or clarification.

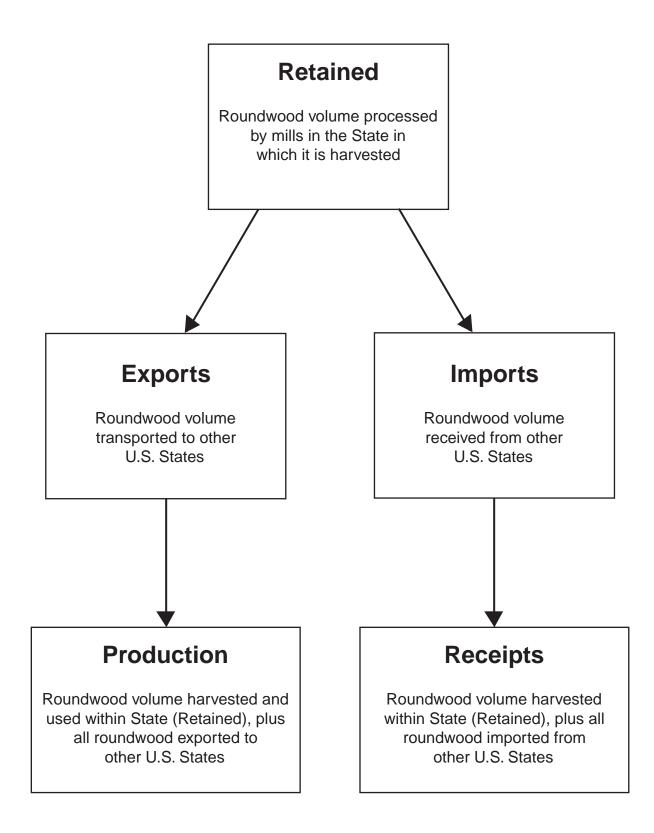
Tony Johnson Southern Research Station USDA Forest Service 4700 Old Kingston Pike Knoxville, TN 37919 tjohnson09@fs.fed.us 865-862-2042 Helen Beresford Southern Research Station USDA Forest Service 4700 Old Kingston Pike Knoxville, TN 37919 hberesford@fs.fed.us 865-862-2091 James Bentley Southern Research Station USDA Forest Service 4700 Old Kingston Pike Knoxville, TN 37919 jbentley@fs.fed.us 865-862-2056

Carolyn Steppleton Southern Research Station USDA Forest Service 200 W.T. Weaver Blvd. Asheville, NC 28804 csteppleton@fs.fed.us 828-257-4848

Contents

| Page |
|--|
| Output of Industrial Timber Products 1 |
| All Products |
| Pulpwood |
| Saw logs |
| Veneer Logs 4 |
| Composite Panels |
| Other Industrial Products |
| Plant Byproducts |
| County Data |
| Total Roundwood Output 6 |
| Source |
| Ownership |
| Species |
| References |
| Glossary |
| Conversion Factors |
| Species List |
| Appendix |
| Index of Tables |
| Tables A.1–A.18 ^{<i>a</i>} |

^{*a*} All tables in this report are available in Microsoft[®] Excel workbook files. Upon request, these files will be supplied in the format the customer requests. The use of trade or firm names in this publication is for reader information and does not imply endorsement by the U.S. Department of Agriculture of any product or service.



Production = Retained + Exports

Receipts = Retained + Imports

Figure 1—Movement of roundwood exports and imports within the United States.

Alabama's Timber Industry— An Assessment of Timber Product Output and Use, 2007

James R. Schiller and Brian Hendricks

Output of Industrial Timber Products

Note: Certain terms used in this report—retained, export, import, production, and receipts—have specialized meanings and relationships unique to the Forest Inventory and Analysis Units across the country that deal with timber product output (TPO) (fig. 1).

All Products

- TPO from roundwood was down 41 million cubic feet, or 4 percent, to 1.10 billion cubic feet, while output of utilized plant byproducts was down 53 million cubic feet to 379 million cubic feet.
- Output of softwood roundwood products decreased 6 percent to 828 million cubic feet, while output of hardwood roundwood products increased 4 percent to 274 million cubic feet (fig. 2).

- Pulpwood and saw logs were the principal roundwood products in 2007. Combined output of these products totaled 987 million cubic feet and accounted for 90 percent of Alabama's total roundwood output (fig. 3).
- Total receipts at Alabama mills, which included roundwood harvested and retained in the State as well as roundwood imported from other States, decreased 6 percent to 1.12 billion cubic feet. The number of primary roundwood-using plants in Alabama totaled 144 in 2007, a loss of 1 mill since 2005 (fig. 4).
- Across all products, 84 percent of roundwood harvested was retained for processing at Alabama mills. Exports of roundwood to other States amounted to 171 million cubic feet, while imports of roundwood amounted to 185 million cubic feet making the State a net importer of roundwood. Tables A.8 to A.11 show exports to and imports from other States by individual product type.

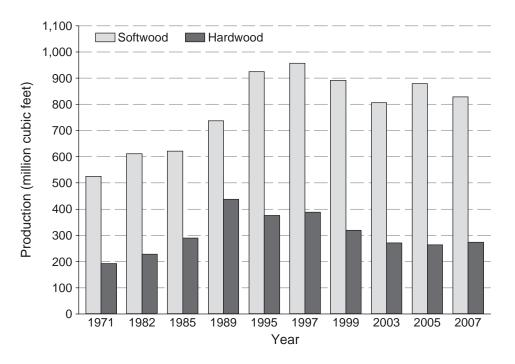
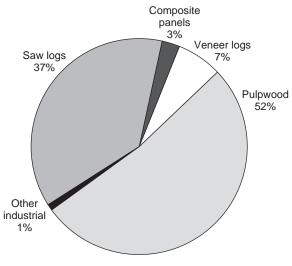


Figure 2—Roundwood production for all products by species group and year, (see page 8 for references for individual years), Alabama.



Total 1.1 billion cubic feet

Figure 3—Roundwood production by type of product, Alabama, 2007.

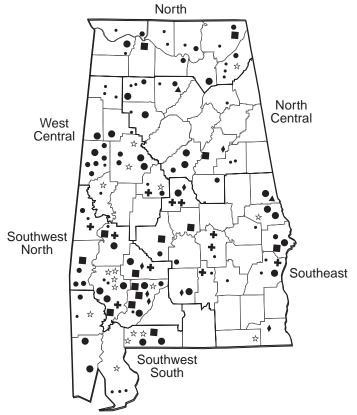


Figure 4—Primary wood-using mills by region, Alabama, 2007.

Pulpwood

- Total pulpwood production, including chipped round-wood, increased 11 million cubic feet to 574 million cubic feet (7.94 million cords) and accounted for 52 percent of the State's total roundwood TPO. Softwood output increased 1 percent to 375 million cubic feet; hardwood output increased 5 percent to 199 million cubic feet (fig. 5).
- Fourteen pulpmill facilities were operating and receiving roundwood in Alabama in 2007, the same as in 2005. Total pulpwood receipts for these mills increased 12 million cubic feet to 604 million cubic feet, accounting for 54 percent of total receipts for all mills.
- Eighty-three percent of roundwood cut for pulpwood was retained for processing at Alabama pulpmills. Round-wood pulpwood accounted for 56 percent of total known exports and 68 percent of total imports. Roundwood pulpwood imports amounted to 126 million cubic feet, 30 million cubic feet more than was exported.

Saw Logs

• Saw logs accounted for 37 percent of the State's total roundwood products. Output of softwood saw logs decreased 5 percent to 355 million cubic feet (1.97 billion board feet, International ¼-inch rule), while that of hardwood saw logs rose 8 percent to 58 million cubic feet (346 million board feet, International ¼-inch rule) (fig. 6).

Primary wood-using mills

- Sawmill (0-5 mmbf)
- Sawmill (5–20 mmbf)
- Sawmill (>20 mmbf)
- Composite panel
- Veneer
- Pulpmill
- Plywood
- ☆ Other

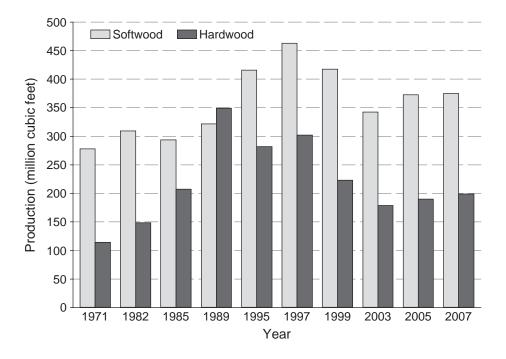


Figure 5—Roundwood pulpwood production by species group and year (see page 8 for references for individual years), Alabama.

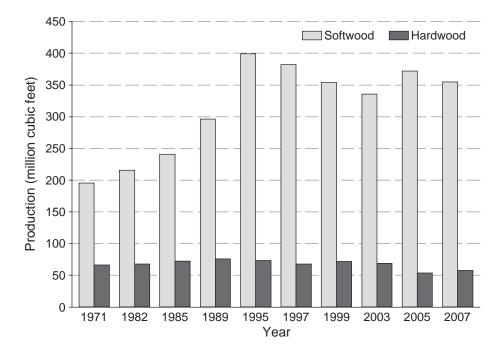


Figure 6—Roundwood saw-log production by species group and year (see page 8 for references for individual years), Alabama.

- In 2007, Alabama had 93 sawmills, the same number as 2005. Total saw-log receipts decreased 50 million cubic feet to 394 million cubic feet. Softwood saw-log receipts were down 14 percent to 334 million cubic feet, while those of hardwoods increased 11 percent to 60 million cubic feet. Of the operating mills in 2007, 17 percent had receipts of <1 million board feet, while 32 percent had receipts >10 million board feet. These 30 mills, however, accounted for 92 percent of total saw-log receipts.
- Alabama retained 84 percent of its saw-log production for in-State manufacture; saw-log exports exceeded imports by 19 million cubic feet in 2007.

Veneer Logs

- Output of veneer logs in 2007 totaled 75 million cubic feet and accounted for 7 percent of the State's total roundwood TPO volume. Softwood veneer production decreased 19 percent to 60 million cubic feet (351 million board feet, International ¼-inch rule); output of hardwood veneer logs declined 20 percent to 15 million cubic feet (93 million board feet, International ¼-inch rule) (fig. 7).
- Eighteen veneer mills were operating in Alabama in 2007. Total receipts of veneer logs decreased 17 percent

to 72 million cubic feet. Softwood veneer receipts decreased 10 million cubic feet to 58 million cubic feet.

 Alabama retained 89 percent of its veneer-log production for processing at in-State veneer mills. Imports amounted to 5 million cubic feet, and exports totaled 8 million cubic feet, making the State a net exporter of roundwood veneer logs.

Composite Panels

• Roundwood harvested from Alabama's forests for composite panels decreased 35 percent to 29 million cubic feet (412,929 cords). Softwood output accounted for nearly all of composite panel production in Alabama (fig. 8).

Other Industrial Products

• Roundwood harvested for other industrial uses, such as poles, posts, mulch, firewood, and all other industrial products, decreased 36 percent to 10 million cubic feet. Other industrial product volume accounted for 1 percent of the State's total TPO volume. Softwood output accounted for nearly all of the industrial product volume.

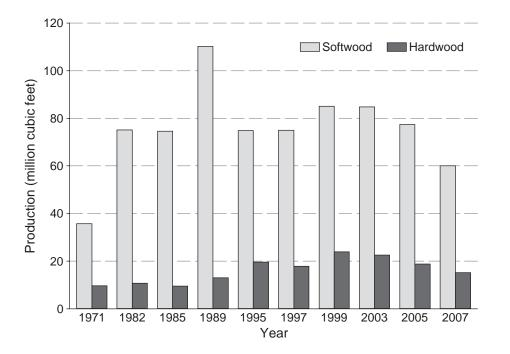


Figure 7—Roundwood veneer-log production by species group and year (see page 8 for references for individual years), Alabama.

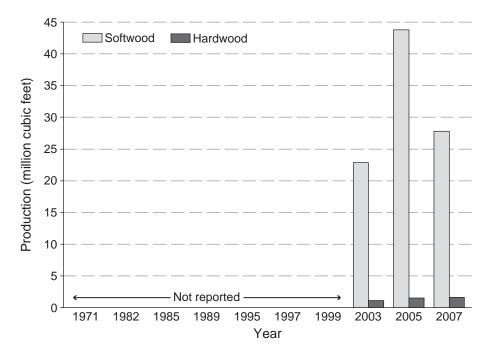
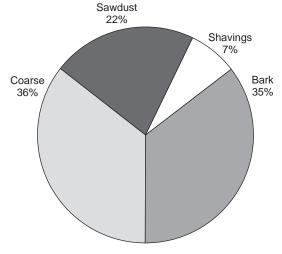


Figure 8—Roundwood production for composite panels by species group and year (see page 8 for references for individual years), Alabama.

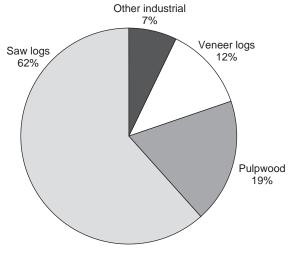
Plant Byproducts

- In 2007, processing of primary products in Alabama mills generated 379 million cubic feet of wood and bark residues. Bark residues from all primary products were 134 million cubic feet, while coarse volume totaled 135 million cubic feet. Sawdust and shavings made up 29 percent of total residues, or 110 million cubic feet (fig. 9).
- The processing of saw logs generated 234 million cubic feet of mill residues, accounting for 62 percent of the total residues produced (fig. 10).
- Virtually all of the wood and bark residues were used for a product; <1 percent were not used, while 56 percent of the residues were used for industrial fuel (fig. 11). Almost 120 million cubic feet, or 89 percent, of the coarse residues were used to manufacture fiber products. Most of the bark was used for industrial fuel or other miscellaneous products, while 72 percent of the sawdust and shavings were used for industrial fuel.



Total 379 million cubic feet

Figure 9—Primary mill residue by residue type, Alabama, 2007.



Total 379 million cubic feet

Figure 10—Primary mill residue produced by roundwood type, Alabama, 2007.

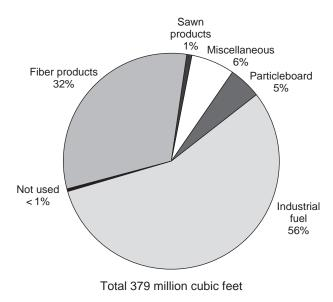


Figure 11—Disposal of residue by product, Alabama, 2007.

County Data

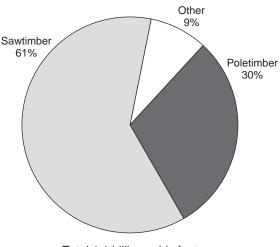
 Table A.14 shows softwood and hardwood product output by county and individual product type. All 67 counties in Alabama had softwood and hardwood output. Eight counties (Choctaw, Clarke, Conecuh, Marengo, Monroe, Sumter, Washington, and Wilcox) had combined softwood and hardwood product output of > 30 million cubic feet each. These eight counties total product output amounted to > 331 million cubic feet and accounted for 30 percent of the State's total product output.

Total Roundwood Output

Using the most recent inventory data for Alabama, product output by source, ownership, and detailed species group was estimated.

Source

- In addition to the 1.10 billion cubic feet of roundwood output for industrial roundwood products, an estimated 20 million cubic feet was harvested for domestic fuel-wood, bringing Alabama's total roundwood output to 1.12 billion cubic feet.
- Ninety-one percent of total roundwood output was considered growing-stock volume (sawtimber and poletimber) from timberland sources. Other sources (such as saplings; stumps, tops, and limbs of trees on timberland; and trees on nonforest land) contributed an estimated 97 million cubic feet, or 9 percent of total roundwood output (fig. 12).



Total 1.1 billion cubic feet

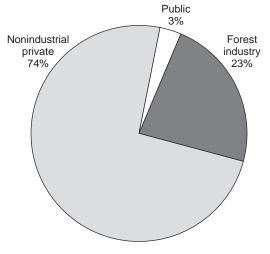
Figure 12-Roundwood output by source, Alabama, 2007.

Ownership

• An estimated 830 million cubic feet, or 74 percent, of the total roundwood output came from nonindustrial private forest lands. Forest industry lands contributed 256 million cubic feet, or 23 percent of the output. Public lands made up the remaining 3 percent, or 36 million cubic feet (fig. 13).

Species

• The loblolly and shortleaf pine group provided more volume than any other softwood species group, accounting for 86 percent of the total softwood output (fig. 14). The longleaf and slash pine type accounted for 11 percent of the softwood output. The red oak and white oak groups combined accounted for 124 million cubic feet, or 43 percent of total hardwood output (fig. 15).



Total 1.1 billion cubic feet

Figure 13—Roundwood output by ownership, Alabama, 2007.

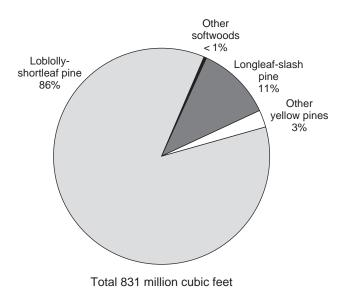


Figure 14—Roundwood output by softwood species group, Alabama, 2007.

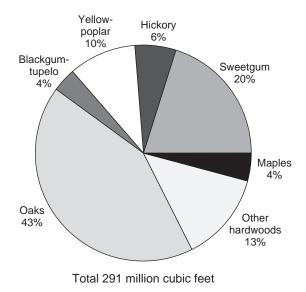


Figure 15—Roundwood output by hardwood species group, Alabama, 2007.

References

- Bentley, J.W.; Cartwright W.E.; Hendricks, B. 2008. Alabama's timber industry—an assessment of timber product output and use, 2005. Resour. Bull. SRS–128. Asheville, NC: U.S. Department of Agriculture Forest Service, Southern Research Station. 32 p. [2005].
- Bentley, J.W.; Cartwright W.E. 2006. Alabama's timber industry—an assessment of timber product output and use, 2003. Resour. Bull. SRS–107. Asheville, NC: U.S. Department of Agriculture Forest Service, Southern Research Station. 45 p. [2003].
- Bertelson, D.F. 1972. Alabama forest industries. Resour. Bull. SO–36. New Orleans: U.S. Department of Agriculture Forest Service, Southern Forest Experiment Station. 29 p. [1971].
- Howell, M.; Gober, J.R.; Nix, J.S. 2002. Alabama's timber industry—an assessment of timber product output and use, 1999. Resour. Bull. SRS–75. Asheville, NC: U.S. Department of Agriculture Forest Service, Southern Research Station. 39 p. [1999].
- Howell, M.; Gober, J.R.; Nix, J.S. 1999. Alabama's timber industry—an assessment of timber product output and use, 1997. Resour. Bull. SRS–45. Asheville, NC: U.S. Department of Agriculture Forest Service, Southern Research Station. 36 p. [1997].

- Johnson, T.G.; Gober, J.R.; Nix, J.S. 1998. Alabama's timber industry an assessment of timber product output and use, 1995. Resour. Bull. SRS–27. Asheville, NC: U.S. Department of Agriculture Forest Service, Southern Research Station. 28 p. [1995].
- Little, E.L., Jr. 1979. Checklist of United States trees (native and naturalized). Agric. Handb. 541. Washington, DC: U.S. Department of Agriculture. 375 p.
- Sternitzke, H.S. 1963. Alabama forest industries. Resour. Bull. SO–3. New Orleans: U.S. Department of Agriculture Forest Service, Southern Forest Experiment Station. 32 p. [1962].
- Tennessee Valley Authority. Timber product removals by county and species group. Division of Land and Economic Resources, Forest Resources Development Program. 4 p. Unpublished data. On file with: Southern Research Station, U.S. Department of Agriculture Forest Service, Forest Inventory and Analysis Research Work Unit, 4700 Old Kingston Pike, Knoxville, TN 37919. [1982, 1985, 1989].

Glossary

Board foot. A unit of measure applied to lumber that is 1-foot long, 1-foot wide, and 1-inch thick (or its equivalent) and also associated with roundwood as to its potential yield of such products.

Byproducts. Primary wood products, e.g., pulp chips, animal bedding, and fuelwood, recycled from mill residues.

Composite panels. Roundwood products manufactured into chips, wafers, strands, flakes, shavings, or sawdust and then reconstituted into a variety of panel and engineered lumber products.

Consumption. The quantity of a commodity, such as pulpwood, utilized by a particular mill or group of mills.

Domestic fuelwood. The volume of roundwood harvested to produce heat for residential settings.

Drain. The volume of roundwood removed from any geographic area where timber is grown.

Exports. The volume of domestic roundwood utilized by mills outside the State where timber was cut.

Fiber products. Byproducts used in the manufacture of pulp, paper, paperboard, and composite products, such as chipboard.

Growing-stock removals. The growing-stock volume removed from poletimber and sawtimber trees in the timberland inventory. (Note: Includes volume removed for roundwood products, logging residues, and other removals.)

Growing-stock trees. Living trees of commercial species classified as sawtimber, poletimber, saplings, and seedlings. Growing-stock trees must contain at least one 12-foot or two 8-foot logs in the saw-log portion, currently or potentially (if too small to qualify). The log(s) must meet dimension and merchantability standards and have, currently or potentially, one-third of the gross board-foot volume in sound wood.

Growing-stock volume. The cubic-foot volume of sound wood in growing-stock trees at least 5.0 inches d.b.h. from a 1-foot stump to a minimum 4.0-inch top d.o.b. of the central stem.

Hardwoods. Dicotyledonous trees, usually broadleaf and deciduous.

Soft hardwoods. Hardwood species with an average specific gravity of 0.50 or less, such as gums, yellow-poplar, cottonwoods, red maple, basswoods, and willows.

Hard hardwoods. Hardwood species with an average specific gravity > 0.50, such as oaks, hard maples, hickories, and beech.

Imports. The volume of domestic roundwood delivered to a mill or group of mills in a specific State but harvested outside that State.

Industrial fuelwood. A roundwood product, with or without bark, used to generate energy at a manufacturing facility such as a wood-using mill.

Industrial roundwood products. Any primary use of the main stem of a tree, such as saw logs, pulpwood, veneer logs, intended to be processed into primary wood products such as lumber, wood pulp, sheathing, at primary wood-using mills.

International ¼**-inch rule.** A log rule or formula for estimating the board-foot volume of logs, allowing ½-inch of taper for each 4-foot length. The rule appears in a number of forms that allow for kerf. In the form used by FIA, a ¼-inch of kerf is assumed. This rule is used as the U.S. Forest Service standard log rule in the Eastern United States.

Log. A primary forest product harvested in long, primarily 8-, 12-, and 16-foot lengths.

Logging residues. The unused merchantable portion of growing-stock trees cut or destroyed during logging operations.

Merchantable portion. That portion of live trees 5.0 inches d.b.h. and larger between a 1-foot stump and a minimum 4.0-inch top d.o.b. on the central stem. That portion of primary forks from the point of occurrence to a minimum 4.0-inch top d.o.b. is included.

Merchantable volume. Solid-wood volume in the merchantable portion of live trees.

Noncommercial species. Tree species of typically small size, poor form, or inferior quality that normally do not develop into trees suitable for industrial wood products.

Nonforest land. Land that has never supported forests and land formerly forested where timber production is precluded by development for other uses.

Nongrowing-stock sources. The net volume removed from the nongrowing-stock portions of poletimber and sawtimber trees (stumps, tops, limbs, cull sections of central stem) and from any portion of a rough, rotten, sapling, dead, or nonforest tree.

Other forest land. Forest land other than timberland and productive reserved forest land. It includes available and reserved forest land that is incapable of producing annually 20 cubic feet per acre of industrial wood under natural conditions because of adverse site conditions such as sterile soils, dry climate, poor drainage, high elevation, steepness, or rockiness.

Other products. A miscellaneous category of roundwood products, e.g., cooperage, excelsior, shingles, and mill residue byproducts (charcoal, bedding, mulch, etc.).

Other removals. The growing-stock volume of trees removed from the inventory by cultural operations such as timber stand improvement, land clearing, and other changes in land use, resulting in the removal of the trees from timberland.

Other sources. (See: Nongrowing-stock sources.)

Ownership. The property owned by one ownership unit, including all parcels of land in the United States.

National forest land. Federal land that has been legally designated as national forests or purchase units, and other land under the administration of the Forest Service, including experimental areas and Bankhead-Jones Title III land.

Forest industry land. Land owned by companies or individuals operating primary wood-using plants.

Nonindustrial private forest (NIPF) land. Privately owned land excluding forest industry land.

<u>Corporate</u>. Owned by corporations, including incorporated farm ownerships.

<u>Individual</u>. All lands owned by individuals, including farm operators.

Other public. An ownership class that includes all public lands except national forests.

<u>Miscellaneous Federal land</u>. Federal land other than national forests.

<u>State, county, and municipal land</u>. Land owned by States, counties, and local public agencies or municipalities, or land leased to these governmental units for 50 years or more.

Plant residues. Wood material generated in the production of timber products at primary manufacturing plants.

Coarse residues. Material, such as slabs, edgings, trim, veneer cores and ends, which is suitable for chipping.

Fine residues. Material, such as sawdust, shavings, and veneer residue, which is not suitable for chipping.

Plant byproducts. Residues (coarse or fine) used in the further manufacture of industrial products for consumer use, or as fuel.

Unused plant residues. Residues (coarse or fine) that are not used for any product, including fuel.

Poletimber-size trees. Softwoods 5.0 to 8.9 inches d.b.h. and hardwoods 5.0 to 10.9 inches d.b.h.

Posts, poles, and pilings. Roundwood products milled (cut or peeled) into standard sizes (lengths and circumferences) to be put in the ground to provide vertical and lateral support in buildings, foundations, utility lines, and fences. May also include nonindustrial (unmilled) products.

Primary wood-using plants. Industries that convert roundwood products (saw logs, veneer logs, pulpwood, etc.) into primary wood products, such as lumber, veneer or sheathing, wood pulp.

Production. The total volume of known roundwood harvested from land within a State, regardless of where it is consumed. Production is the sum of timber harvested and used within a State, and all roundwood exported to other States. **Pulpwood.** A roundwood product that will be reduced to individual wood fibers by chemical or mechanical means. The fibers are used to make a broad generic group of pulp products that includes paper products, as well as fiberboard, insulating board, and paperboard.

Receipts. The quantity or volume of industrial roundwood received at a mill or by a group of mills in a State, regardless of the geographic source. Volume of roundwood receipts is equal to the volume of roundwood retained in a State plus roundwood imported from other States.

Retained. Roundwood volume harvested from and processed by mills within the same State.

Rotten trees. Live trees of commercial species not containing at least one 12-foot saw log, or two noncontiguous saw logs, each 8 feet or longer, now or prospectively, primarily because of rot or missing sections, and with less than one-third of the gross board-foot tree volume in sound material.

Rough trees. Live trees of commercial species not containing at least one 12-foot saw log, or two noncontiguous saw logs, each 8 feet or longer, now or prospectively, primarily because of roughness, poor form, splits, and cracks, and with less than one-third of the gross board-foot tree volume in sound material; and live trees of noncommercial species.

Roundwood (roundwood logs). Logs, bolts, or other round sections cut from trees for industrial manufacture or consumer uses.

Roundwood chipped. Any timber cut primarily for industrial manufacture, delivered to nonpulpmills, chipped, and then sold to pulpmills for use as fiber. Includes tops, jump sections, whole trees, and pulpwood sticks.

Roundwood product drain. That portion of total drain used for a product.

Roundwood products. Any primary product, such as lumber, veneer, composite panels, poles, pilings, pulp, or fuelwood that is produced from roundwood.

Salvable dead trees. Standing or downed dead trees that were formerly growing stock and considered merchantable. Trees must be at least 5.0 inches d.b.h. to qualify.

Saplings. Live trees 1.0 to 5.0 inches d.b.h.

Saw log. A roundwood product, usually 8 feet in length or longer, processed into a variety of sawn products such as lumber, cants, pallets, railroad ties, and timbers.

Saw-log portion. The part of the bole of sawtimber trees between a 1-foot stump and the saw-log top.

Saw-log top. The point on the bole of sawtimber trees above which a conventional saw log cannot be produced. The minimum saw-log top is 7.0 inches d.o.b. for softwoods and 9.0 inches d.o.b. for hardwoods for FIA standards.

Sawtimber-size trees. Softwoods 9.0 inches d.b.h. and larger and hardwoods 11.0 inches d.b.h. and larger.

Sawtimber volume. Growing-stock volume in the saw-log portion of sawtimber-sized trees in board feet (International ¼-inch rule).

Seedlings. Trees < 1.0 inch d.b.h. and > 1 foot tall for hardwoods, > 6 inches tall for softwoods, and > 0.5 inch in diameter at ground level for longleaf pine.

Select red oaks. A group of several red oak species composed of cherrybark, Shumard, and northern red oaks. Other red oak species are included in the "other red oaks" group.

Select white oaks. A group of several white oak species composed of white, swamp chestnut, swamp white, chinkapin, Durand, and bur oaks. Other white oak species are included in the "other white oaks" group.

Softwoods. Coniferous trees, usually evergreen, having leaves that are needles or scale like.

Standard cord. A unit of measure applied to roundwood, usually bolts or split wood. It is a stack of wood 4 feet high, 4 feet wide, and 8 feet long encompassing 128 cubic feet of wood, bark, and air space. This usually translates to approximately 75.0 to 81.0 cubic feet of solid wood for pulpwood, because pulpwood is more uniform.

Standard unit. A unit measure applied to roundwood timber products. Board feet (International ¼-inch rule) is the standard unit used for saw logs and veneer; cords are used for pulpwood, composite panel, and fuelwood; hundred pieces for poles; thousand pieces for posts; and thousand cubic feet for all other miscellaneous forest products.

Timberland. Forest land capable of producing 20 cubic feet of industrial wood per acre per year and not withdrawn from timber utilization.

Timber product output. The total volume of roundwood products from all sources plus the volume of byproducts recovered from mill residues (equals roundwood product drain).

Timber products. Roundwood products and byproducts.

Timber removals. The total volume of trees removed from the timberland inventory by harvesting, cultural operations such as stand improvement, land clearing, or changes in land use. (Note: Includes roundwood products, logging residues, and other removals.)

Tree. Woody plants having one erect perennial stem or trunk at least 3 inches d.b.h., a more or less definitely formed crown of foliage, and a height of at least 13 feet (at maturity).

Upper-stem portion. The part of the main stem of sawtimber trees above the saw-log top and the minimum top diameter of 4.0 inches outside bark, or to the point where the main stem breaks into limbs.

Utilization studies. Studies conducted on active logging operations to develop factors for merchantable portions of trees left in the woods (logging residues), logging damage, and utilization of the unmerchantable portion of growing-stock trees and nongrowing-stock trees.

Veneer log. A roundwood product either rotary cut, sliced, stamped, or sawn into a variety of veneer products such as plywood, finished panels, veneer sheets, or sheathing.

Weight. A unit of measure for mill residues, expressed as oven-dry tons (2,000 oven-dry pounds).

Conversion Factors^a

| Saw logs | |
|-----------------------|---|
| Softwood | 0.18018 cubic foot = 1 board foot 5.55 board feet = 1 cubic foot |
| Hardwood | 0.16807 cubic foot = 1 board foot 5.95 board feet = 1 cubic foot |
| Veneer logs | |
| Softwood | 0.17094 cubic foot = 1 board foot 5.85 board feet = 1 cubic foot |
| Hardwood | 0.16260 cubic foot = 1 board foot 6.15 board feet = 1 cubic foot |
| Pulpwood ^b | |
| Softwood | 71 cubic feet per cord |
| Hardwood | 75 cubic feet per cord |

^{*a*} Conversion factors vary with stem size (d.b.h.) and species. The factors shown are for trees of average diameters removed in Alabama during the most recent survey period.

^b Cubic feet of solid wood per cord.

Species List^a

| Common name | Scientific name ^b | Common name | Scientific name ^b |
|----------------------|---|-----------------------|---|
| Softwoods | | Hardwoods (continued) | |
| Atlantic white-cedar | Chamaecyparis thyoides (L.) B.S.P. | American holly | <i>Ilex opaca</i> Ait. |
| Southern redcedar | Juniperus silicicola (Small) Bailey | Black walnut | Juglans nigra L. |
| Eastern redcedar | J. virginiana L. | Sweetgum | Liquidambar styraciflua L. |
| Shortleaf pine | Pinus echinata Mill. | Yellow-poplar | Liriodendron tulipifera L. |
| Slash pine | P. elliottii Engelm. | Osage-orange | Maclura pomifera (Raf.) Schneid. |
| Spruce pine | P. glabra Walt. | Cucumbertree | Magnolia acuminata L. |
| Longleaf pine | P. palustris Mill. | Southern magnolia | M. grandiflora L. |
| Pond pine | <i>P. serotina</i> Michx. | Bigleaf magnolia | M. macrophylla Michx. |
| Eastern white pine | P. strobus L. | Sweetbay | M. virginiana L. |
| Loblolly pine | P. taeda L. | Apple | Malus spp. Mill. |
| Virginia pine | P. virginiana Mill. | Chinaberry | Melia azedarach L. |
| Baldcypress | Taxodium distichum (L.) Rich. | White mulberry | Morus alba L. |
| Pondcypress | T. distichum var. nutans (Aiton) Sweet | Red mulberry | M. rubra L. |
| Eastern hemlock | Tsuga canadensis (L.) Carr. | Water tupelo | Nyssa aquatica L. |
| | 0 | Blackgum | N. sylvatica Marsh. |
| Hardwoods | | Swamp tupelo | N. sylvatica var. biflora (Walt.) Sar |
| Florida maple | Acer barbatum Michx. | Eastern hophornbeam | Ostrya virginiana (Mill.) K. Koch |
| Boxelder | A. negundo L. | Sourwood | Oxydendrum arboreum (L.) DC. |
| Red maple | A. rubrum L. | Redbay | Persea borbonia (L.) Spreng. |
| Silver maple | A. saccharinum L. | American sycamore | Platanus occidentalis L. |
| Sugar maple | A. saccharum Marsh. | Cottonwood | Populus spp. L. |
| Buckeye | Aesculus spp. L. | Black cherry | Prunus serotina Ehrh. |
| Ohio buckeye | A. glabra Willd. | White oak | Quercus alba L. |
| Ailanthus | Ailanthus altissima (Mill.) Swingle | Scarlet oak | <i>Q. coccinea</i> Muenchh. |
| Tung-oil tree | Aleurites fordii Hemsl. | Durand oak | <i>Q. durandii</i> Buckl. |
| Serviceberry | Amelanchier spp. Med. | Southern red oak | - |
| River birch | Betula nigra L. | | <i>Q. falcata</i> Michx. |
| American hornbeam | Carpinus caroliniana Walt. | Cherrybark oak | <i>Q. falcata</i> var. <i>pagodifolia</i> Ell. <i>O. incana</i> Bartr. |
| Hickory | Carya spp. Nutt. | Bluejack oak | z |
| Water hickory | C. aquatica (Michx. f.) Nutt. | Turkey oak | <i>Q. laevis</i> Walt. |
| Bitternut hickory | C. cordiformis (Wangenh.) K. Koch | Laurel oak | <i>Q. laurifolia</i> Michx. |
| Pignut hickory | C. glabra (Mill.) Sweet | Overcup oak | <i>Q. lyrata</i> Walt. |
| Pecan | C. illinoensis (Wangenh.) K. Koch | Swamp chestnut oak | <i>Q. michauxii</i> Nutt. |
| Shellbark hickory | <i>C. laciniosa</i> (Michx. f.) Loud. | Chinkapin oak | Q. muehlenbergii Engelm. |
| Nutmeg hickory | <i>C. myristiciformis</i> (Michx. f.) Nutt. | Water oak | Q. nigra L. |
| Shagbark hickory | <i>C. ovata</i> (Mill.) K. Koch | Nuttall oak | Q. nuttallii Palmer |
| Black hickory | <i>C. texana</i> Buckl. | Pin oak | Q. palustris Muenchh. |
| Mockernut hickory | <i>C. tomentosa</i> (Poir.) Nutt. | Willow oak | <i>Q. phellos</i> L. |
| Allegheny chinkapin | Castanea pumila Mill. | Chestnut oak | <i>Q. prinus</i> L. |
| Chinkapin | Castanopsis (D. Don) Spach | Northern red oak | <i>Q. rubra</i> L. |
| Catalpa | <i>Catalpa</i> spp. Scop. | Shumard oak | Q. shumardii Buckl. |
| Sugarberry | <i>Celtis laevigata</i> Willd. | Post oak | Q. stellata Wangenh. |
| Hackberry | <i>C. occidentalis</i> L. | Black oak | <i>Q. velutina</i> Lam. |
| Eastern redbud | Cercis canadensis L. | Live oak | <i>Q. virginiana</i> Mill. |
| | | Black locust | Robinia pseudoacacia L. |
| Flowering dogwood | Cornus florida L. | Willow | Salix spp. L. |
| Hawthorn | <i>Crataegus</i> spp. L. | Sassafras | Sassafras albidum (Nutt.) Nees |
| Common persimmon | Diospyros virginiana L. | American basswood | Tilia americana L. |
| American beech | <i>Fagus grandifolia</i> Ehrh. | White basswood | <i>T. heterophylla</i> Vent. |
| White ash | Fraxinus americana L. | Winged elm | Ulmus alata Michx. |
| Pumpkin ash | F. profunda (Bush) Bush | American elm | U. americana L. |
| Blue ash | F. quadrangulata Michx. | Cedar elm | U. crassifolia Nutt. |
| Waterlocust | Gleditsia aquatica Marsh. | Slippery elm | U. rubra Muhl. |
| Honeylocust | <i>G. triacanthos</i> L. | September elm | U. serotina Sarg. |
| Kentucky coffeetree | Gymnocladus dioicus (L.) K. Koch | Rock elm | U. thomasii Sarg. |

^{*a*} Scientific and common names of tree species \geq 1.0 inch d.b.h. occurring in the FIA sample. ^{*b*} Little (1979).

Appendix

Index of Tables

Table A.1—Output of industrial products by product and species group, Alabama, 2005 and 2007

Table A.2—Roundwood receipts by product and species group, Alabama, 2005 and 2007

Table A.3—Number of primary wood-using plants by type of mill, Alabama, 1962 to 2007

Table A.4—Roundwood receipts by sawmill size, Alabama, 2005 and 2007

Table A.5—Roundwood receipts by species and type of mill, Alabama, 2007

Table A.6—Industrial roundwood movement by year and species group, Alabama, 2005 and 2007

Table A.7—Industrial roundwood movement by product and species group, Alabama, 2007

Table A.8—Saw-log volume by destination, source, and species group, Alabama, 2007

Table A.9—Veneer volume by destination, source, and species group, Alabama, 2007

Table A.10—Pulpwood volume by destination, source, and species group, Alabama, 2007

Table A.11—Other industrial volume by destination, source, and species group, Alabama, 2007

Table A.12—Primary mill residue volume by roundwood type, species group, and residue type, Alabama, 2007

Table A.13—Disposal of residue at primary wood-using plants by product, species group, and type of residue, Alabama, 2005 and 2007

Table A.14—Roundwood timber product output by county, product, and species group, Alabama, 2007

Table A.15—Total roundwood output by product, species group, and source of material, Alabama, 2007

Table A.16—Total roundwood output by species group, survey region, and ownership class, Alabama, 2007

Table A.17—Total roundwood output by species group, detailed species group, and product, Alabama, 2007

Table A.18—Total roundwood output by species group, detailed species group, and ownership class, Alabama, 2007

| | Ye | ear | | |
|-----------------------|-----------|----------------|---------|---------|
| Product and | 2005 | 2007 | | CI |
| species group | 2005 | 2007 | Change | Change |
| | tho | usand cubic fe | et | percent |
| Saw logs | | | | |
| Softwood | 371,660 | 354,977 | -16,683 | -4.5 |
| Hardwood | 53,636 | 58,030 | 4,394 | 8.2 |
| Total | 425,296 | 413,007 | -12,289 | -2.9 |
| Veneer logs | | | | |
| Softwood | 74,444 | 60,069 | -14,375 | -19.3 |
| Hardwood | 18,824 | 15,100 | -3,724 | -19.8 |
| Total | 93,268 | 75,169 | -18,099 | -19.4 |
| Pulpwood ^a | | | | |
| Softwood | 372,736 | 374,966 | 2,230 | 0.6 |
| Hardwood | 190,046 | 199,131 | 9,085 | 4.8 |
| Total | 562,782 | 574,097 | 11,315 | 2.0 |
| Composite panels | | | | |
| Softwood | 43,760 | 27,777 | -15,983 | -36.5 |
| Hardwood | 1,509 | 1,610 | 101 | 6.7 |
| Total | 45,269 | 29,387 | -15,882 | -35.1 |
| Other industrial | | | | |
| Softwood | 16,108 | 10,306 | -5,802 | -36.0 |
| Hardwood | 60 | 100 | 40 | 66.7 |
| Total | 16,168 | 10,406 | -5,762 | -35.6 |
| All industrial | | | | |
| Softwood | 878,708 | 828,095 | -50,613 | -5.8 |
| Hardwood | 264,075 | 273,971 | 9,896 | 3.7 |
| Total | 1,142,783 | 1,102,066 | -40,717 | -3.6 |

Table A.1—Output of industrial products by product and species group, Alabama, 2005 and 2007

^{*a*} Includes roundwood delivered to nonpulpmills, then chipped and sold to pulpmills (9,401,000 cubic feet in 2005 and 4,084,000 cubic feet in 2007).

| | Ye | ear | | |
|---------------------------|-----------|----------------|---------|---------|
| Product and species group | 2005 | 2007 | Change | Change |
| | the | usand cubic fe | et | percent |
| Saw logs | | | | |
| Softwood | 389,422 | 333,878 | -55,544 | -14.3 |
| Hardwood | 54,176 | 60,099 | 5,923 | 10.9 |
| Total | 443,598 | 393,977 | -49,621 | -11.2 |
| Veneer logs | | | | |
| Softwood | 68,084 | 57,619 | -10,465 | -15.4 |
| Hardwood | 18,231 | 14,399 | -3,832 | -21.0 |
| Total | 86,315 | 72,018 | -14,297 | -16.6 |
| Pulpwood ^a | | | | |
| Softwood | 331,407 | 339,975 | 8,568 | 2.6 |
| Hardwood | 260,607 | 264,147 | 3,540 | 1.4 |
| Total | 592,014 | 604,122 | 12,108 | 2.0 |
| Other industrial | | | | |
| Softwood | 59,816 | 44,471 | -15,345 | -25.7 |
| Hardwood | 1,338 | 1,448 | 110 | 8.2 |
| Total | 61,154 | 45,919 | -15,235 | -24.9 |
| Total output | | | | |
| Softwood | 848,729 | 775,943 | -72,786 | -8.6 |
| Hardwood | 334,352 | 340,093 | 5,741 | 1.7 |
| Total | 1,183,081 | 1,116,036 | -67,045 | -5.7 |

Table A.2—Roundwood receipts by product and species group, Alabama, 2005 and 2007

^{*a*} Includes roundwood delivered to nonpulpmills, then chipped and sold to pulpmills (10,659,000 cubic feet in 2005 and 4,477,000 cubic feet in 2007).

| | | | | | Ye | ear | | | | |
|-----------------------|------|------|------|------|------|------|------|------|------|------|
| Type of mill | 1962 | 1971 | 1982 | 1985 | 1995 | 1997 | 1999 | 2003 | 2005 | 2007 |
| | | | | | num | ıber | | | | |
| Sawmills | 555 | 323 | 239 | 250 | 148 | 145 | 121 | 118 | 93 | 93 |
| Veneer mills | 34 | 32 | 28 | 28 | 23 | 26 | 23 | 23 | 19 | 18 |
| Pulpmills | 9 | 15 | 16 | 16 | 16 | 16 | 15 | 14 | 14 | 14 |
| Composite panel mills | 0 | 0 | 0 | 0 | 1 | 1 | 1 | 2 | 2 | 2 |
| Other mills | 47 | 36 | 35 | 47 | 23 | 24 | 21 | 21 | 17 | 17 |
| All plants | 645 | 406 | 318 | 341 | 211 | 212 | 181 | 178 | 145 | 144 |

Table A.3—Number of primary wood-using plants by type of mill, Alabama, 1962 to 2007

Table A.4—Roundwood receipts by sawmill size, Alabama, 2005 and 2007

| | | 2005 | | 2007 | | | |
|---------------------------------|--------|-----------|---------|--------|-----------|---------|--|
| Sawmill size class ^a | Mills | Volu | me | Mills | Volu | me | |
| mmbf | number | mbf | percent | number | mbf | percent | |
| < 1.0 | 15 | 4,557 | 0 | 16 | 5,130 | 0 | |
| 1.0-4.99 | 19 | 43,422 | 2 | 22 | 64,613 | 3 | |
| 5.0-9.99 | 18 | 136,244 | 5 | 25 | 107,722 | 5 | |
| 10.0-49.99 | 21 | 472,251 | 19 | 14 | 656,061 | 30 | |
| > 50 | 20 | 1,829,705 | 74 | 16 | 1,379,376 | 62 | |
| Total | 93 | 2,486,179 | 100 | 93 | 2,212,902 | 100 | |

^a Based on volume received as opposed to actual capacity.

| | | | | Type of mill | | |
|---------------------|-----------|----------|-----------------|--------------|------------------------|----------------|
| | | | Veneer | mills | | |
| Species | All mills | Sawmills | Pine plywood | Other veneer | Pulpmills ^a | Other mills |
| | | | thousand ci | ubic feet | | |
| Softwood | | | | | | |
| Yellow pine | 433,275 | 331,755 | 57,553 | 60 | NA | 43,907 |
| White pine | 5 | 5 | 0 | 0 | NA | 0 |
| Cedar | 1,164 | 1,019 | 0 | 0 | NA | 145 |
| Cypress | 1,370 | 945 | 6 | 0 | NA | 419 |
| Other softwood | 154 | 154 | 0 | 0 | NA | C |
| Unclassified | 339,975 | 0 | 0 | 0 | 339,975 | 0 |
| Total softwoods | 775,943 | 333,878 | 57,559 | 60 | 339,975 | 44,471 |
| Hardwood | | | | | | |
| Blackgum-tupelo | 1,452 | 913 | 69 | 294 | NA | 176 |
| Soft maple | 695 | 430 | 73 | 14 | NA | 178 |
| Sweetgum | 8,343 | 5,266 | 317 | 2,228 | NA | 532 |
| Yellow-poplar | 11,219 | 5,920 | 834 | 3,936 | NA | 529 |
| Other soft hardwood | 2,332 | 2,249 | 69 | 14 | NA | 0 |
| Hickory | 2,415 | 1,895 | 1 | 506 | NA | 13 |
| Red oak | 29,546 | 26,090 | 53 | 3,388 | NA | 15 |
| White oak | 16,942 | 15,151 | 3 | 1,783 | NA | 5 |
| Other hard hardwood | 3,002 | 2,185 | 0 | 817 | NA | 0 |
| Unclassified | 264,147 | 0 | 0 | 0 | 264,147 | 0 |
| Total hardwoods | 340,093 | 60,099 | 1,419 | 12,980 | 264,147 | 1,448 |
| All species | 1,116,036 | 393,977 | 58,978 | 13,040 | 604,122 | 45,919 |

Table A.5—Roundwood receipts by species and type of mill, Alabama, 2007

NA = not applicable.

^a Only collected by softwood and hardwood and includes roundwood chipped.

| | | Exported to | | Imported from | |
|------|------------|--------------|----------------|---------------|-----------|
| Year | Production | other States | Retained | other States | Receipts |
| | | th | ousand cubic f | feet | |
| | | | Softwood | | |
| 2005 | 878,708 | 151,691 | 727,017 | 121,712 | 848,729 |
| 2007 | 828,095 | 157,057 | 671,038 | 104,905 | 775,943 |
| | | | Hardwood | | |
| 2005 | 264,075 | 20,114 | 243,961 | 90,391 | 334,352 |
| 2007 | 273,971 | 14,337 | 259,634 | 80,459 | 340,093 |
| | | | All species | | |
| 2005 | 1,142,783 | 171,805 | 970,978 | 212,103 | 1,183,081 |
| 2007 | 1,102,066 | 171,394 | 930,672 | 185,364 | 1,116,036 |

Table A.6—Industrial roundwood movement by year and species group, Alabama, 2005 and 2007

| Product and | | Exported to | | Imported from | |
|-----------------------|------------|--------------|----------------|---------------|-----------|
| species group | Production | other States | Retained | other States | Receipts |
| | | th | ousand cubic j | feet | |
| Saw logs | | | | | |
| Softwood | 354,977 | 59,336 | 295,641 | 38,237 | 333,878 |
| Hardwood | 58,030 | 6,523 | 51,507 | 8,592 | 60,099 |
| Total | 413,007 | 65,859 | 347,148 | 46,829 | 393,977 |
| Veneer logs | | | | | |
| Softwood | 60,069 | 7,844 | 52,225 | 5,394 | 57,619 |
| Hardwood | 15,100 | 787 | 14,313 | 86 | 14,399 |
| Total | 75,169 | 8,631 | 66,538 | 5,480 | 72,018 |
| Pulpwood ^a | | | | | |
| Softwood | 374,966 | 88,934 | 286,032 | 53,943 | 339,975 |
| Hardwood | 199,131 | 6,765 | 192,366 | 71,781 | 264,147 |
| Total | 574,097 | 95,699 | 478,398 | 125,724 | 604,122 |
| Other industrial | | | | | |
| Softwood | 38,083 | 943 | 37,140 | 7,331 | 44,471 |
| Hardwood | 1,710 | 262 | 1,448 | 0 | 1,448 |
| Total | 39,793 | 1,205 | 38,588 | 7,331 | 45,919 |
| All products | | | | | |
| Softwood | 828,095 | 157,057 | 671,038 | 104,905 | 775,943 |
| Hardwood | 273,971 | 14,337 | 259,634 | 80,459 | 340,093 |
| Total | 1,102,066 | 171,394 | 930,672 | 185,364 | 1,116,036 |

^{*a*} Includes roundwood delivered to nonpulpmills, then chipped and sold to pulpmills.

| | | Specie | es group |
|--------------------|---------|---------------|----------|
| Destination | All | | |
| and source | species | Softwood | Hardwood |
| | tl | housand cubic | feet |
| Alabama (retained) | 347,148 | 295,641 | 51,507 |
| Exports to | | | |
| Florida | 24,787 | 24,781 | 6 |
| Georgia | 14,019 | 13,123 | 896 |
| Mississippi | 22,820 | 21,365 | 1,455 |
| Missouri | 45 | 0 | 45 |
| Tennessee | 4,188 | 67 | 4,121 |
| Total | 65,859 | 59,336 | 6,523 |
| Imports from | | | |
| California | 251 | 0 | 251 |
| Florida | 5,601 | 5,601 | 0 |
| Georgia | 15,804 | 15,559 | 245 |
| Kentucky | 74 | 74 | 0 |
| Mississippi | 19,604 | 12,899 | 6,705 |
| Tennessee | 5,495 | 4,104 | 1,391 |
| Total | 46,829 | 38,237 | 8,592 |

Table A.8—Saw-log volume by destination, source, and species group, Alabama, 2007

Table A.9—Veneer volume by destination, source, andspecies group, Alabama, 2007

| | | Specie | es group | |
|--------------------|---------|----------------|----------|--|
| Destination | All | | | |
| and source | species | Softwood | Hardwood | |
| | 1 | thousand cubic | feet | |
| Alabama (retained) | 66,538 | 52,225 | 14,313 | |
| Exports to | | | | |
| Georgia | 1,446 | 668 | 778 8 | |
| Mississippi | 7,184 | 7,176 | | |
| South Carolina | 1 | 0 | 1 | |
| Total | 8,631 | 7,844 | 787 | |
| Imports from | | | | |
| Florida | 930 | 926 | 4 | |
| Georgia | 3,623 | 3,541 | 82 | |
| Mississippi | 927 | 927 | 0 | |
| Total | 5,480 | 5,394 | 86 | |

| - | | Specie | es group | |
|--------------------|---------|---------------|----------|--|
| Destination | All | | | |
| and source | species | Softwood | Hardwood | |
| | ti | housand cubic | feet | |
| Alabama (retained) | 478,398 | 286,032 | 192,366 | |
| Exports to | | | | |
| Arkansas | 3 | 0 | 3 | |
| Florida | 16,706 | 16,694 | 12 | |
| Georgia | 37,819 | 34,068 | 3,751 | |
| Kentucky | 1,541 | 0 | 1,541 | |
| Louisiana | 50 | 3 | 47 | |
| Mississippi | 26,358 | 26,357 | 1 | |
| North Carolina | 142 | 0 | 142 | |
| Tennessee | 13,078 | 11,811 | 1,267 | |
| Texas | 1 | 0 | 1 | |
| Virginia | 1 | 1 | 0 | |
| Total | 95,699 | 88,934 | 6,765 | |
| Imports from | | | | |
| Florida | 7,578 | 6,560 | 1,018 | |
| Georgia | 45,775 | 33,011 | 12,764 | |
| Mississippi | 40,325 | 8,821 | 31,504 | |
| Tennessee | 32,046 | 5,551 | 26,495 | |
| Total | 125,724 | 53,943 | 71,781 | |

Table A.10—Pulpwood volume by destination, source, and species group, Alabama, 2007^a

Table A.11—Other industrial volume by destination,source, and species group, Alabama, 2007^a

| | | Specie | es group | |
|--------------------|---------|---------------|----------|--|
| Destination | All | | | |
| and source | species | Softwood | Hardwood | |
| | t | housand cubic | feet | |
| Alabama (retained) | 38,588 | 37,140 | 1,448 | |
| Exports to | | | | |
| Georgia | 55 | 0 | 55 | |
| Mississippi | 437 | 437 | 0 | |
| Tennessee | 713 | 506 | 207 | |
| Total | 1,205 | 943 | 262 | |
| Imports from | | | | |
| Florida | 827 | 827 | 0 | |
| Georgia | 6,390 | 6,390 | 0 | |
| Kentucky | 42 | 42 | 0 | |
| Mississippi | 72 | 72 | 0 | |
| Total | 7,331 | 7,331 | 0 | |

^{*a*} Includes composite panels, poles, posts, mulch, firewood, log homes, charcoal, and all other industrial products.

 $^{\it a}$ Includes roundwood delivered to nonpulp mills, then chipped and sold to pulp mills.

| | | Residue type | | | | | | |
|--------------------------------------|---------|--------------|--------------|---------|----------|--|--|--|
| Roundwood type | All | | | | | | | |
| and species group | types | Bark | Coarse | Sawdust | Shavings | | | |
| | | the | ousand cubic | feet | | | | |
| Saw logs | | | | | | | | |
| Softwood | 199,778 | 30,079 | 92,021 | 50,055 | 27,623 | | | |
| Hardwood | 33,857 | 6,866 | 13,969 | 12,608 | 414 | | | |
| Total | 233,635 | 36,945 | 105,990 | 62,663 | 28,037 | | | |
| Veneer logs | | | | | | | | |
| Softwood | 38,038 | 5,466 | 17,675 | 14,897 | 0 | | | |
| Hardwood | 9,638 | 1,697 | 3,555 | 4,386 | 0 | | | |
| Total | 47,676 | 7,163 | 21,230 | 19,283 | 0 | | | |
| Pulpwood | | | | | | | | |
| Softwood | 37,265 | 37,265 | 0 | 0 | 0 | | | |
| Hardwood | 33,214 | 33,214 | 0 | 0 | 0 | | | |
| Total | 70,479 | 70,479 | 0 | 0 | 0 | | | |
| Other industrial ^{<i>a</i>} | | | | | | | | |
| Softwood | 26,920 | 19,436 | 7,415 | 69 | 0 | | | |
| Hardwood | 384 | 365 | 14 | 5 | 0 | | | |
| Total | 27,304 | 19,801 | 7,429 | 74 | 0 | | | |
| Total | | | | | | | | |
| Softwood | 302,001 | 92,246 | 117,111 | 65,021 | 27,623 | | | |
| Hardwood | 77,093 | 42,142 | 17,538 | 16,999 | 414 | | | |
| Total | 379,094 | 134,388 | 134,649 | 82,020 | 28,037 | | | |

Table A.12—Primary mill residue volume by roundwood type, species group,and residue type, Alabama, 2007

^{*a*} Includes poles, pilings, posts, and other industrial products.

| | All | types | Ba | ark | Со | arse | Saw | dust | Sha | vings |
|---------------------------|---------|---------|---------|---------|-------------|---------|--------|--------|--------|--------|
| Product and species group | 2005 | 2007 | 2005 | 2007 | 2005 | 2007 | 2005 | 2007 | 2005 | 2007 |
| species group | 2003 | 2007 | 2003 | | thousand cu | | 2005 | 2007 | 2005 | 2007 |
| Fiber products | | | | | | | | | | |
| Softwood | 129,251 | 104,125 | 0 | 0 | 129,005 | 104,125 | 227 | 0 | 19 | 0 |
| Hardwood | 14,169 | 15,404 | 0 | 0 | 14,169 | 15,404 | 0 | 0 | 0 | 0 |
| Total | 143,420 | 119,529 | 0 | 0 | 143,174 | 119,529 | 227 | 0 | 19 | 0 |
| Particleboard | | | | | | | | | | |
| Softwood | 21,271 | 17,956 | 0 | 0 | 0 | 0 | 6,073 | 4,742 | 15,198 | 13,214 |
| Hardwood | 24 | 536 | 0 | 0 | 0 | 0 | 0 | 536 | 24 | 0 |
| Total | 21,295 | 18,492 | 0 | 0 | 0 | 0 | 6,073 | 5,278 | 15,222 | 13,214 |
| Sawn products | | | | | | | | | | |
| Softwood | 2,975 | 2,925 | 0 | 0 | 2,975 | 2,925 | 0 | 0 | 0 | 0 |
| Hardwood | 266 | 52 | 0 | 0 | 266 | 52 | 0 | 0 | 0 | 0 |
| Total | 3,241 | 2,977 | 0 | 0 | 3,241 | 2,977 | 0 | 0 | 0 | 0 |
| Industrial fuel | | | | | | | | | | |
| Softwood | 171,067 | 155,021 | 89,063 | 82,726 | 11,446 | 9,158 | 60,646 | 54,367 | 9,912 | 8,770 |
| Hardwood | 58,834 | 58,017 | 40,184 | 40,482 | 1,931 | 1,704 | 16,400 | 15,511 | 319 | 320 |
| Total | 229,901 | 213,038 | 129,247 | 123,208 | 13,377 | 10,862 | 77,046 | 69,878 | 10,231 | 9,090 |
| Miscellaneous | | | | | | | | | | |
| Softwood | 32,019 | 21,956 | 13,289 | 9,517 | 1,451 | 893 | 9,160 | 5,907 | 8,119 | 5,639 |
| Hardwood | 1,723 | 2,809 | 1,141 | 1,474 | 40 | 315 | 517 | 926 | 25 | 94 |
| Total | 33,742 | 24,765 | 14,430 | 10,991 | 1,491 | 1,208 | 9,677 | 6,833 | 8,144 | 5,733 |
| Not used | | | | | | | | | | |
| Softwood | 122 | 18 | 27 | 3 | 75 | 10 | 20 | 5 | 0 | 0 |
| Hardwood | 65 | 275 | 41 | 186 | 20 | 63 | 4 | 26 | 0 | 0 |
| Total | 187 | 293 | 68 | 189 | 95 | 73 | 24 | 31 | 0 | 0 |
| All products | | | | | | | | | | |
| Softwood | 356,705 | 302,001 | 102,379 | 92,246 | 144,952 | 117,111 | 76,126 | 65,021 | 33,248 | 27,623 |
| Hardwood | 75,081 | 77,093 | 41,366 | 42,142 | 16,426 | 17,538 | 16,921 | 16,999 | 368 | 414 |
| Total | 431,786 | 379,094 | 143,745 | 134,388 | 161,378 | 134,649 | 93,047 | 82,020 | 33,616 | 28,037 |

Table A.13—Disposal of residue at primary wood-using plants by product, species group, and type of residue, Alabama, 2005 and 2007

| | All pro | oducts | Saw | logs | Venee | er logs | Pulpv | wood ^a | Comp par | | Otl indus | |
|------------|---------|----------------|---------------|---------------|----------------|---------------|---------------|-------------------|---------------|---------------|----------------|---------------|
| County | | Hard- wood | Soft- wood | Hard- wood | Soft- wood | Hard- wood | Soft- wood | Hard- wood | Soft- wood | Hard- wood | Soft- wood | Hard- wood |
| | | | | | ti | housand cı | ıbic feet | | | | | |
| Autauga | 6,397 | 3,015 | 2,259 | 253 | 411 | 94 | 3,727 | 2,668 | 0 | 0 | 0 | 0 |
| Baldwin | 24,582 | 2,088 | 11,211 | 13 | 264 | 58 | 12,118 | 2,017 | 0 | 0 | 989 | 0 |
| Barbour | 24,803 | 4,670 | 13,675 | 143 | 328 | 209 | 10,792 | 4,318 | 0 | 0 | 8 | 0 |
| Bibb | 11,688 | 8,310 | 7,036 | 2,417 | 536 | 375 | 3,581 | 5,504 | 153 | 14 | 382 | 0 |
| Blount | 4,703 | 2,790 | 1,672 | 262 | 341 | 0 | 237 | 2,233 | 2,453 | 295 | 0 | 0 |
| Bullock | 10,064 | 2,106 | 809 | 90 | 706 | 149 | 8,549 | 1,867 | 0 | 0 | 0 | 0 |
| Butler | 21,664 | 3,307 | 8,505 | 221 | 2,100 | 357 | 11,059 | 2,729 | 0 | 0 | 0 | 0 |
| Calhoun | 4,740 | 1,173 | 816 | 443 | 1,022 | 5 | 2,749 | 711 | 153 | 14 | 0 | 0 |
| Chambers | 11,000 | 2,349 | 4,273 | 488 | 1,053 | 256 | 2,098 | 1,605 | 3,576 | 0 | 0 | 0 |
| Cherokee | 9,604 | 2,559 | 2,567 | 425 | 511 | 10 | 6,312 | 2,110 | 153 | 14 | 61 | 0 |
| Chilton | 8,853 | 3,795 | 4,500 | 1,411 | 679 | 527 | 3,590 | 1,857 | 0 | 0 | 84 | 0 |
| Choctaw | 28,363 | 12,560 | 10,430 | 2,828 | 2,354 | 407 | 15,187 | 9,325 | 0 | 0 | 392 | 0 |
| Clarke | 53,617 | 18,946 | 25,142 | 1,509 | 4,204 | 2,546 | 22,987 | 14,891 | 0 | 0 | 1,284 | 0 |
| Clay | 10,320 | 3,450 | 1,848 | 1,207 | 1,347 | 2,340 54 | 7,125 | 2,189 | 0 | 0 | 0 | 0 |
| Cleburne | 11,674 | 1,925 | 3,985 | 1,207 | 1,363 | 27 | 6,326 | 1,735 | 0 | 0 | 0 | 0 |
| Coffee | 5,049 | 2,314 | 1,355 | 93 | 1,303 | 81 | 3,554 | 2,140 | 0 | 0 | 8 | 0 |
| Colbert | 3,050 | 2,238 | 1,822 | 871 | 0 | 0 | 1,228 | 1,367 | 0 | 0 | 0 | 0 |
| Conecuh | 27,644 | 2,238 5,292 | 7,130 | 324 | 4,218 | 69 | 15,922 | 4,899 | 0 | 0 | 374 | 0 |
| | | | 3,651 | | | 38 | 8,980 | | 536 | 0 | 374 114 | 0 |
| Coosa | 14,838 | 3,451 | | 1,147 21 | 1,557 2,039 | 58 69 | | 2,266 2,895 | 550 0 | | 731 | 0 |
| Covington | 26,179 | 2,985 | 11,004 | | | | 12,405 | | 0 | 0 | | |
| Crenshaw | 17,140 | 3,629 | 8,327 | 179 | 1,184 | 236 | 7,619 | 3,214 | | 0 | 10 | 0 |
| Cullman | 6,286 | 2,499 | 3,591 | 405 | 0 | 0 | 242 | 1,813 | 2,453 | 281 | 0 | 0 |
| Dale | 4,197 | 2,475 | 2,317 | 0 | 327 | 45 | 1,548 | 2,430 | 0 | 0 | 5 | 0 |
| Dallas | 14,014 | 7,042 | 4,428 | 1,387 | 608 | 152 | 8,702 | 5,503 | 0 | 0 | 276 | 0 |
| De Kalb | 5,299 | 4,360 | 1,944 | 1,825 | 341 | 16 | 2,440 | 2,368 | 559 | 146 | 15 | 5 |
| Elmore | 4,719 | 1,899 | 1,051 | 209 | 633 | 138 | 3,035 | 1,552 | 0 | 0 | 0 | 0 |
| Escambia | 21,433 | 2,040 | 11,230 | 52 | 1,323 | 0 | 7,557 | 1,988 | 0 | 0 | 1,323 | 0 |
| Etowah | 4,634 | 2,487 | 1,453 | 681 | 1,022 | 5 | 1,086 | 1,745 | 1,073 | 56 | 0 | 0 |
| Fayette | 9,800 | 2,621 | 5,780 | 1,294 | 4 | 208 | 3,451 | 1,105 | 476 | 14 | 89 | 0 |
| Franklin | 6,594 | 2,982 | 2,359 | 76 | 0 | 0 | 4,235 | 2,906 | 0 | 0 | 0 | 0 |
| Geneva | 5,384 | 312 | 3,598 | 0 | 0 | 5 | 1,771 | 307 | 0 | 0 | 15 | 0 |
| Greene | 15,645 | 7,805 | 11,689 | 3,779 | 56 | 577 | 3,624 | 3,449 | 0 | 0 | 276 | 0 |
| Hale | 11,988 | 5,313 | 4,976 | 987 | 211 | 853 | 6,784 | 3,473 | 0 | 0 | 17 | 0 |
| Henry | 7,174 | 3,050 | 2,071 | 2 | 329 | 97 | 4,766 | 2,951 | 0 | 0 | 8 | 0 |
| Houston | 4,580 | 464 | 3,256 | 6 | 1 | 35 | 1,308 | 423 | 0 | 0 | 15 | 0 |
| Jackson | 1,370 | 7,838 | 740 | 3,387 | 0 | 27 | 362 | 4,316 | 253 | 103 | 15 | 5 |
| Jefferson | 4,577 | 2,175 | 2,422 | 1,572 | 226 | 174 | 215 | 289 | 1,687 | 140 | 27 | 0 |
| Lamar | 14,332 | 3,223 | 11,596 | 1,820 | 0 | 0 | 2,719 | 1,403 | 0 | 0 | 17 | 0 |
| Lauderdale | 1,897 | 3,932 | 923 | 1,704 | 0 | 0 | 974 | 2,228 | 0 | 0 | 0 | 0 |
| Lawrence | 1,844 | 2,140 | 110 | 218 | 0 | 0 | 1,581 | 1,908 | 153 | 14 | 0 | 0 |
| Lee | 15,378 | 1,120 | 10,985 | 19 | 304 | 202 | 3,195 | 868 | 894 | 0 | 0 | 31 |
| Limestone | 861 | 1,428 | 506 | 843 | 0 | 0 | 202 | 571 | 153 | 14 | 0 | 0 |
| Lowndes | 10,257 | 3,288 | 3,710 | 221 | 1,052 | 774 | 5,473 | 2,293 | 0 | 0 | 22 | 0 |
| Macon | 14,297 | 2,179 | 5,292 | 49 | 407 | 326 | 7,168 | 1,804 | 1,430 | 0 | 0 | 0 |
| Macon | 14,297 | 2,179 | 5,292 | 49 | 407 | 326 | 7,168 | 1,804 | 1,430 | 0 | 0 <i>cc</i> | on |

Table A.14—Roundwood timber product output by county, product, and species group, Alabama, 2007

| | All pr | oducts | Saw | logs | Venee | er logs | Pulpv | vood ^a | Comp par | | Oth indus | |
|--------------|---------------------|---------------|---------------|---------------|---------------|---------------|---------------|-------------------|---------------|---------------|---------------|---------------|
| County | Soft- wood | Hard- wood | Soft- wood | Hard- wood | Soft- wood | Hard- wood | Soft- wood | Hard- wood | Soft- wood | Hard- wood | Soft- wood | Hard- wood |
| | thousand cubic feet | | | | | | | | | | | |
| Madison | 3,708 | 2,179 | 2,567 | 891 | 341 | 5 | 647 | 1,269 | 153 | 14 | 0 | 0 |
| Marengo | 26,490 | 12,661 | 9,850 | 1,740 | 2,311 | 1,435 | 14,088 | 9,486 | 0 | 0 | 241 | 0 |
| Marion | 9,340 | 3,312 | 4,317 | 1,058 | 0 | 0 | 5,023 | 2,254 | 0 | 0 | 0 | 0 |
| Marshall | 2,305 | 1,675 | 1,185 | 445 | 170 | 0 | 184 | 1,160 | 766 | 70 | 0 | 0 |
| Mobile | 18,218 | 5,136 | 9,001 | 195 | 1,357 | 0 | 7,385 | 4,941 | 0 | 0 | 475 | 0 |
| Monroe | 29,952 | 7,483 | 10,824 | 402 | 6,173 | 56 | 12,479 | 7,025 | 0 | 0 | 476 | 0 |
| Montgomery | 6,924 | 2,666 | 2,155 | 499 | 860 | 399 | 3,909 | 1,768 | 0 | 0 | 0 | 0 |
| Morgan | 941 | 1,818 | 461 | 350 | 0 | 0 | 327 | 1,454 | 153 | 14 | 0 | 0 |
| Perry | 8,193 | 5,873 | 2,232 | 2,531 | 424 | 11 | 5,099 | 3,331 | 0 | 0 | 438 | 0 |
| Pickens | 16,800 | 7,902 | 9,884 | 1,518 | 146 | 501 | 6,669 | 5,883 | 0 | 0 | 101 | 0 |
| Pike | 7,515 | 2,700 | 1,948 | 422 | 706 | 175 | 4,853 | 2,103 | 0 | 0 | 8 | 0 |
| Randolph | 8,501 | 5,122 | 2,293 | 400 | 578 | 99 | 4,379 | 4,568 | 1,251 | 0 | 0 | 55 |
| Russell | 16,413 | 1,800 | 9,002 | 417 | 0 | 8 | 7,054 | 1,375 | 357 | 0 | 0 | 0 |
| St. Clair | 8,161 | 3,002 | 2,629 | 715 | 1,193 | 5 | 2,192 | 2,268 | 2,147 | 14 | 0 | 0 |
| Shelby | 7,720 | 3,366 | 1,805 | 1,613 | 1,406 | 180 | 4,272 | 1,559 | 153 | 14 | 84 | 0 |
| Sumter | 20,982 | 10,056 | 11,432 | 3,073 | 1,183 | 1,247 | 7,965 | 5,736 | 0 | 0 | 402 | 0 |
| Talladega | 8,143 | 1,434 | 1,212 | 346 | 1,621 | 87 | 5,096 | 987 | 153 | 14 | 61 | 0 |
| Tallapoosa | 16,711 | 4,577 | 4,645 | 927 | 1,584 | 265 | 6,906 | 3,381 | 3,576 | 0 | 0 | 4 |
| Tuscaloosa | 13,087 | 5,928 | 8,159 | 3,029 | 5 | 367 | 3,443 | 2,406 | 1,073 | 126 | 407 | 0 |
| Walker | 6,953 | 1,251 | 4,775 | 846 | 0 | 0 | 924 | 236 | 1,227 | 169 | 27 | 0 |
| Washington | 27,799 | 7,872 | 13,033 | 769 | 2,390 | 87 | 11,648 | 7,016 | 0 | 0 | 728 | 0 |
| Wilcox | 33,312 | 8,450 | 10,762 | 280 | 4,428 | 972 | 17,821 | 7,198 | 0 | 0 | 301 | 0 |
| Winston | 7,395 | 2,084 | 2,762 | 520 | 0 | 0 | 4,020 | 1,494 | 613 | 70 | 0 | 0 |
| All counties | 828,095 | 273,971 | 354,977 | 58,030 | 60,069 | 15,100 | 374,966 | 199,131 | 27,777 | 1,610 | 10,306 | 100 |

Table A.14—Roundwood timber product output by county, product, and species group, Alabama, 2007 (continued)

^{*a*} Includes roundwood delivered to nonpulpmills, then chipped and sold to pulpmills (4,084,000 cubic feet in 2007).

| | | | Growing- | | |
|---------------------------|--------------------|-----------|--------------------|---------------------------------------|------------------|
| Product and species group | All sources | Total | Sawtimber | Poletimber | Other sources |
| species group | sources | | ousand cubic fe | | sources |
| | | 110 | Susana cubic jeo | ei | |
| Saw logs | | | | | |
| Softwood | 354,977 | 343,024 | 316,268 | 26,756 | 11,953 |
| Hardwood | 58,030 | 56,670 | 53,838 | 2,833 | 1,360 |
| Total | 413,007 | 399,694 | 370,106 | 29,589 | 13,313 |
| Veneer logs and bolts | | | | | |
| Softwood | 60,069 | 58,249 | 55,306 | 2,943 | 1,820 |
| Hardwood | 15,100 | 14,839 | 14,839 | 0 | 261 |
| Total | 75,169 | 73,088 | 70,145 | 2,943 | 2,081 |
| Pulpwood | | | | | |
| Softwood | 374,966 | 323,801 | 120,791 | 203,010 | 51,165 |
| Hardwood | 199,131 | 179,749 | 99,875 | 79,874 | 19,382 |
| Total | 574,097 | 503,550 | 220,666 | 282,884 | 70,547 |
| Composite panels | | | | | |
| Softwood | 27,777 | 22,059 | 6,448 | 15,611 | 5,718 |
| Hardwood | 1,610 | 1,474 | 646 | 827 | 136 |
| Total | 29,387 | 23,533 | 7,094 | 16,438 | 5,854 |
| Poles and posts | | | | | |
| Softwood | 9,794 | 9,396 | 9,027 | 369 | 398 |
| Hardwood | 0 | 0 | 0 | 0 | 0 |
| Total | 9,794 | 9,396 | 9,027 | 369 | 398 |
| Other miscellaneous | | | | | |
| Softwood | 512 | 413 | 241 | 172 | 99 |
| Hardwood | 100 | 88 | 52 | 36 | 12 |
| Total | 612 | 502 | 294 | 208 | 110 |
| Total industrial products | | | | | |
| Softwood | 828,095 | 756,941 | 508,081 | 248,860 | 71,154 |
| Hardwood | 273,971 | 252,822 | 169,251 | 83,571 | 21,149 |
| Total | 1,102,066 | 1,009,763 | 677,332 | 332,431 | 92,303 |
| Domestic fuelwood | | | | | |
| Softwood | 2,617 | 1,190 | 812 | 379 | 1,427 |
| Hardwood | 17,069 | 13,484 | 11,750 | 1,735 | 3,585 |
| Total | 19,686 | 14,675 | 12,561 | 2,113 | 5,011 |
| | | , | , | · · · · · · · · · · · · · · · · · · · | , |
| All products Softwood | 830,712 | 758,131 | 508,892 | 249,239 | 72 581 |
| Hardwood | 830,712 291,040 | 266,306 | 508,892 181,000 | 249,239 85,306 | 72,581 24,734 |
| Total | 1,121,752 | 1,024,437 | 689,893 | 334,544 | 97,315 |

Table A.15—Total roundwood output by product, species group, and source of material, Alabama, 2007

| | | | Ownership | class |
|-------------------|-----------|--------|---------------|---------------|
| Species group | | | Forest | Nonindustrial |
| and survey region | Total | Public | industry | private |
| | | thousa | nd cubic feet | |
| Softwoods | | | | |
| Southwest South | 118,586 | 5,680 | 26,333 | 86,573 |
| Southwest North | 221,056 | 6,378 | 73,835 | 140,842 |
| Southeast | 233,267 | 5,721 | 57,462 | 170,084 |
| West Central | 111,222 | 723 | 31,896 | 78,602 |
| North Central | 118,623 | 1,740 | 23,472 | 93,411 |
| North | 27,958 | 1,515 | 0 | 26,443 |
| Total softwoods | 830,712 | 21,758 | 212,999 | 595,955 |
| Hardwoods | | | | |
| Southwest South | 21,375 | 1,268 | 2,181 | 17,926 |
| Southwest North | 80,151 | 6,522 | 18,357 | 55,272 |
| Southeast | 62,416 | 54 | 4,524 | 57,838 |
| West Central | 53,419 | 743 | 6,433 | 46,243 |
| North Central | 41,184 | 3,845 | 6,374 | 30,965 |
| North | 32,495 | 1,859 | 5,312 | 25,323 |
| Total hardwoods | 291,040 | 14,291 | 43,181 | 233,568 |
| All species | 1,121,752 | 36,049 | 256,180 | 829,523 |

Table A.16—Total roundwood output by species group, survey region, and ownership class, Alabama, 2007

| | | | | | Product | t | | |
|--|-----------|----------------|----------------|----------|------------------|--------------------|------------------------|----------------------|
| Species group and detailed species group | Total | Saw logs | Veneer logs | Pulpwood | Composite panels | Poles and posts | Other miscellaneous | Domestic fuelwood |
| | | | | thous | and cubic feet | | | |
| Softwood | | | | | | | | |
| Cedar | 2,245 | 874 | 111 | 1,170 | 22 | 60 | 1 | 7 |
| Longleaf-slash pine | 93,412 | 41,569 | 7,122 | 41,457 | 365 | 2,473 | 131 | 295 |
| Loblolly-shortleaf pine | 712,739 | 301,959 | 51,490 | 323,839 | 25,858 | 6,998 | 350 | 2,245 |
| Other yellow pines | 21,327 | 10,103 | 1,277 | 8,074 | 1,532 | 245 | 28 | 67 |
| Cypress | 838 | 401 | 56 | 363 | 0 | 14 | 1 | 3 |
| Hemlock | 151 | 70 | 13 | 63 | 0 | 4 | 0 | 0 |
| Total softwoods | 830,712 | 354,977 | 60,069 | 374,966 | 27,777 | 9,794 | 512 | 2,617 |
| Hardwood | | | | | | | | |
| Soft maple | 11,281 | 2,294 | 664 | 7,603 | 53 | 0 | 6 | 662 |
| Hard maple | 868 | 244 | 36 | 534 | 3 | 0 | 0 | 51 |
| Other birch | 1,061 | 124 | 34 | 841 | 0 | 0 | 0 | 62 |
| Hickory | 17,863 | 3,846 | 912 | 11,955 | 94 | 0 | 8 | 1,048 |
| Beech | 2,453 | 477 | 107 | 1,721 | 4 | 0 | 0 | 144 |
| Ash | 2,735 | 845 | 208 | 1,516 | 6 | 0 | 0 | 160 |
| Black walnut | 114 | 24 | 3 | 79 | 0 | 0 | 0 | 7 |
| Sweetgum | 58,520 | 11,084 | 3,772 | 40,012 | 194 | 0 | 26 | 3,432 |
| Yellow-poplar | 29,479 | 7,273 | 1,430 | 18,710 | 329 | 0 | 8 | 1,729 |
| Blackgum-tupelo | 10,419 | 1,537 | 396 | 7,794 | 78 | 0 | 3 | 611 |
| Sycamore | 776 | 169 | 9 | 552 | 1 | 0 | 0 | 45 |
| Cottonwood | 670 | 238 | 15 | 374 | 4 | 0 | 0 | 39 |
| Black cherry | 4,205 | 850 | 151 | 2,934 | 21 | 0 | 2 | 247 |
| Select white oaks | 23,450 | 6,301 | 919 | 14,610 | 232 | 0 | 12 | 1,375 |
| Other white oaks | 14,846 | 3,614 | 1,007 | 9,230 | 122 | 0 | 3 | 871 |
| Select red oaks | 4,917 | 987 | 383 | 3,247 | 12 | 0 | 0 | 288 |
| Other red oaks | 80,430 | 14,323 | 3,911 | 57,140 | 312 | 0 | 28 | 4,717 |
| Basswood | 56 | 2 | 7 | 43 | 0 | 0 | 0 | 3 |
| Elm | 5,020 | 1,005 | 324 | 3,383 | 13 | 0 | 1 | 295 |
| Other eastern | - , | , - | | - 7 | - | - | | |
| hardwoods | 21,878 | 2,794 | 812 | 16,852 | 132 | 0 | 5 | 1,283 |
| Total hardwoods | 291,040 | 58,030 | 15,100 | 199,131 | 1,610 | 0 | 100 | 17,069 |
| All species | 1,121,752 | 413,007 | 75,169 | 574,097 | 29,387 | 9,794 | 612 | 19,686 |

Table A.17—Total roundwood output by species group, detailed species group, and product, Alabama, 2007

| | | | Ownership | class | |
|-------------------------|-----------|--------|---------------|--------------|--|
| Species group and | | | Forest | Nonindustria | |
| detailed species group | Total | Public | industry | private | |
| | | thousa | nd cubic feet | | |
| Softwood | | | | | |
| Cedar | 2,245 | 26 | 473 | 1,747 | |
| Longleaf-slash pine | 93,412 | 4,325 | 23,652 | 65,434 | |
| Loblolly-shortleaf pine | 712,739 | 16,701 | 185,718 | 510,320 | |
| Other yellow pines | 21,327 | 656 | 3,092 | 17,579 | |
| Cypress | 838 | 49 | 63 | 725 | |
| Hemlock | 151 | 0 | 0 | 151 | |
| Total softwoods | 830,712 | 21,758 | 212,999 | 595,955 | |
| Hardwood | | | | | |
| Soft maple | 11,281 | 376 | 1,584 | 9,321 | |
| Hard maple | 868 | 53 | 250 | 565 | |
| Other birch | 1,061 | 11 | 171 | 879 | |
| Hickory | 17,863 | 687 | 2,872 | 14,303 | |
| Beech | 2,453 | 70 | 162 | 2,221 | |
| Ash | 2,735 | 119 | 119 | 2,497 | |
| Black walnut | 114 | 0 | 1 | 112 | |
| Sweetgum | 58,520 | 2,092 | 8,614 | 47,814 | |
| Yellow-poplar | 29,479 | 1,038 | 5,578 | 22,863 | |
| Blackgum-tupelo | 10,419 | 1,281 | 1,419 | 7,719 | |
| Sycamore | 776 | 219 | 35 | 523 | |
| Cottonwood | 670 | 0 | 0 | 670 | |
| Black cherry | 4,205 | 392 | 701 | 3,112 | |
| Select white oaks | 23,450 | 429 | 4,298 | 18,722 | |
| Other white oaks | 14,845 | 1,074 | 2,796 | 10,975 | |
| Select red oaks | 4,917 | 137 | 794 | 3,986 | |
| Other red oaks | 80,430 | 4,913 | 10,643 | 64,874 | |
| Basswood | 56 | 0 | 0 | 56 | |
| Elm | 5,020 | 254 | 682 | 4,084 | |
| Other eastern | - | | | | |
| hardwoods | 21,878 | 1,146 | 2,461 | 18,271 | |
| Total hardwoods | 291,040 | 14,291 | 43,181 | 233,568 | |
| All species | 1,121,752 | 36,049 | 256,180 | 829,523 | |

 Table A.18—Total roundwood output by species group, detailed species group, and ownership class, Alabama, 2007

Schiller, James R.; Hendricks, Brian. 2009. Alabama's timber industry—an assessment of timber product output and use, 2007. Resour. Bull. SRS–151. Asheville, NC: U.S. Department of Agriculture Forest Service, Southern Research Station. 33 p.

In 2007, roundwood output from Alabama's forests totaled 1.10 billion cubic feet. Mill byproducts generated from primary manufacturers amounted to 379 million cubic feet. Almost all plant residues were used primarily for fuel and fiber products. Pulpwood was the leading roundwood product at 574 million cubic feet; saw logs ranked second at 413 million cubic feet; veneer logs were third at 75 million cubic feet. The number of primary processing plants was 144. Total receipts amounted to 1.12 billion cubic feet.

Keywords: FIA, pulpwood, residues, roundwood, saw logs, veneer logs, wood movement.



The Forest Service, U.S. Department of Agriculture (USDA), is dedicated to the principle of multiple use management of the Nation's forest resources for sustained yields of wood, water, forage, wildlife, and recreation. Through forestry research, cooperation with the States and private forest owners, and management of the National Forests and National Grasslands, it strives-as directed by Congress-to provide increasingly greater service to a growing Nation.

The USDA prohibits discrimination in all its programs and activities on the basis of race, color, national origin, age, disability, and where applicable, sex, marital status, familial status, parental status, religion, sexual orientation, genetic information, political beliefs, reprisal, or because all or part of an individual's income is derived from any public assistance program. (Not all prohibited bases apply to all programs.) Persons with disabilities who require alternative means for communication of program information (Braille, large print, audiotape, etc.) should contact USDA's TARGET Center at (202) 720-2600 (voice and TDD).

To file a complaint of discrimination, write to USDA, Director, Office of Civil Rights, 1400 Independence Avenue, SW, Washington, DC 20250-9410 or call (800) 795-3272 (voice) or (202) 720-6382 (TDD). USDA is an equal opportunity provider and employer.